

-00

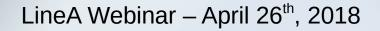


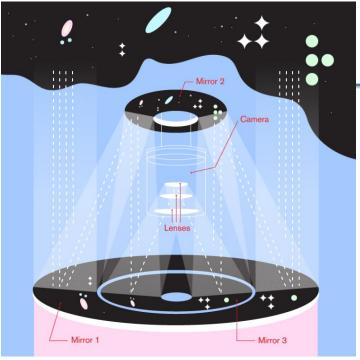
The LSST Data Processing and Data Analysis Centers in France

Dominique Boutigny Laboratoire d'Annecy de Physique des Particules

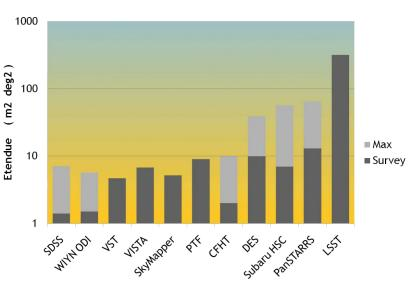
Asterics







Artwork by Sandbox Studio, Chicago with Ana Kova



The LSST project



Modified Paul-Baker optical formula D = 8.4 m (6.7 effective) f/d = 1.23350 t mobile structure



Étendue = surface X field of view \rightarrow LSST: 319 m².deg²










The LSST Camera



Field of view: 9.6 deg²



Highly segment electronics \rightarrow the full focal plane is read in 2 s

 2×15 s exposure $\rightarrow 40$ s total time / visit 5 s to slew to a new position

3.2 Gpixels – 0.2" / pixel 189 CCD (4k x 4k) deep depleted



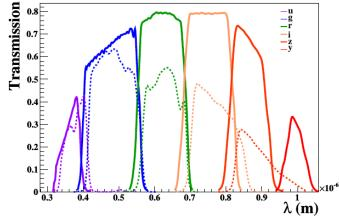






LSST Filters and French Contributions






6 filters 320 – 1070 nm

Main tool to determine photometric redshifts

The filter exchange system design and construction is a French contribution to LSST

France is also contributing to

- CCD procurement and Electronics
- Slow control
- Stand alone Optical Bench









- Survey time : 10 years
- Main survey area : 18 000 deg²
- 2.75 10⁶ visits in 10 years
- <825> visits / pointing

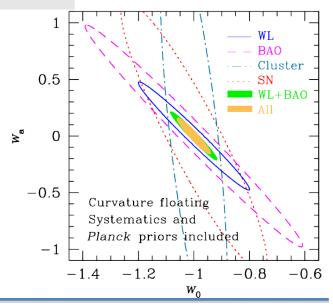
LSST will visit Deep Drilling Fields several times / night \rightarrow *Transient events detection*

	u	g	r	i	Z	У
Single visit	23.9	25.0	24.7	24.0	23.3	22.1
10 years	26.1	27.4	27.5	26.8	26.1	24.9

LSST is particularly optimized for

- Fast detection of faint objects
- Transient event detection
- Precise measurement of Star positions and colors
- Precise measurement of Galaxy shapes and colors

IN2P3 is mainly involved in the Dark Energy Science Collaboration (DESC)








Summit Site at Cerro Pachón







- A stream of ~10 million time-domain events per night, detected and transmitted to event distribution networks within 60 seconds of observation.
- A catalog of orbits for ~6 million bodies in the Solar System.
- A catalog of ~37 billion objects (20B galaxies, 17B stars), ~7 trillion observations ("sources"), and ~30 trillion measurements ("forced sources"), produced annually, accessible through online databases.
- Deep co-added images.
- Services and computing resources at the Data Access Centers to enable user-specified custom processing and analysis.
- Software and APIs enabling development of analysis codes.









France has signed up an MOA with LSST where

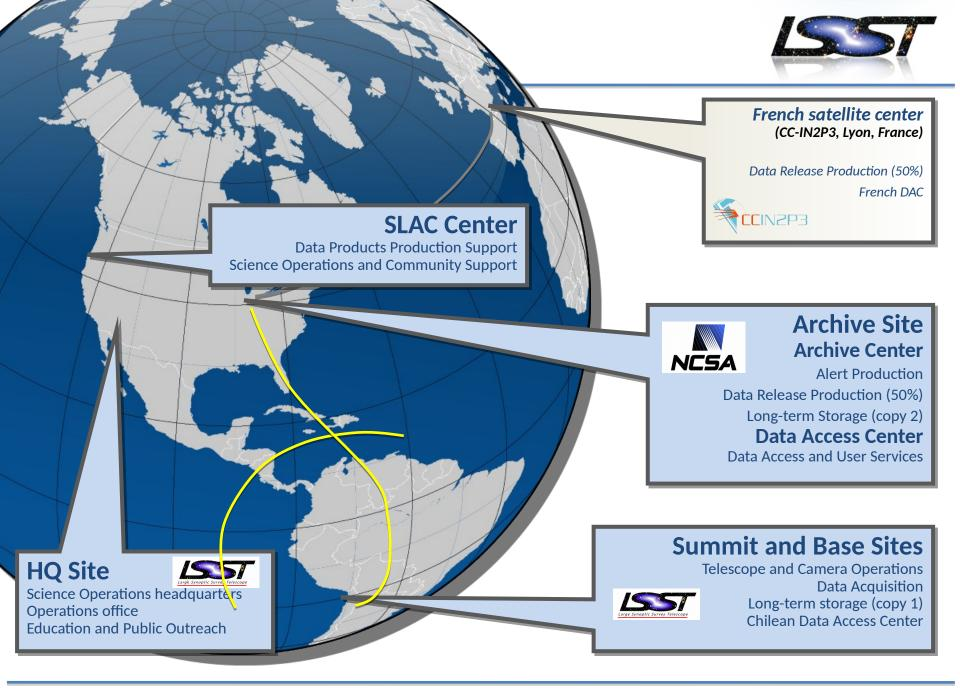
- France will process 50% of the Level 2 Data Release Processing (DRP)
 - The other 50% is processed at NCSA
- France will hold a complete copy of the LSST data

NCSA is responsible to coordinate the whole DRP

In exchange of this contribution France gets 45 data rights

 \Rightarrow Note that Data Access and Science analysis is not covered by this agreement










The IN2P3 Computing Center CC-IN2P3





2 computer rooms CPU:

- 31 000 cores (330 000 HEPSpec06) Disk storage:
 - DAS : 22 PB
- Shared Filesystem GPFS: 2.2 PB Mass Storage:
 - 4 tape robots (340 PB nominal capacity)
 - 50 PB in use



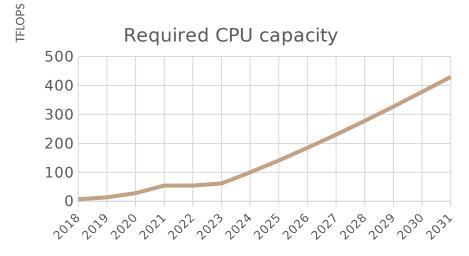
Main computing center in France for HEP, Nuclear Physics, Astroparticles and Cosmology

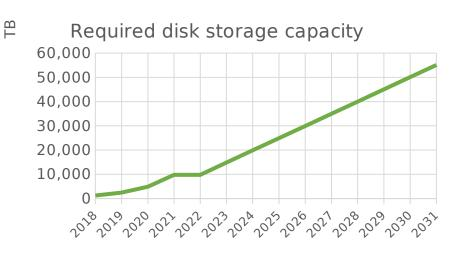
- ~65 highly skilled computing engineers
- Operating 24/24 365/365
- Tier-1 for the 4 LHC experiments within the Worldwide LHC Computing Grid
- Supporting ~70 experiments / projects



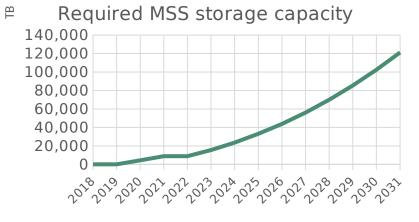








year



year

From Fabio Hernandez (LSST project leader at CC-IN2P3)







The choice of the Data Management team has been to re-use existing algorithms whenever possible but to rewrite everything from scratch

• Considerable experience from previous projects especially SDSS and also from current ones : HSC, DES, ...

Develop a modular, efficient and versatile image analysis framework

- ~50 M\$ funding for construction and commissioning of the LSST stack and associated middleware
- All the code is open source : https://github.com/lsst

Code is in Python and C++

• Standard users are dealing with Python modules

Designed to support any CCD-based instrument : SDSS – HSC – CFHT – DES...

• DM stack is the official software package for HSC image processing

\Rightarrow The LSST DM stack is a complex software system. Building up experience with it was (is) a very important goal for IN2P3





Split DRP Data Challenge in 2013:

- Process SDSS Stripe 82 with DM stack
- 50% at CC-IN2P3 50% at NCSA and 10% in common for comparison
- Output in mySQL database
 - Had tremendous problems ingesting data but finally ok
- The whole thing was successful
 - Validated the Split DRP (NCSA / CC-IN2P3) approach

Reprocess precursor datasets

- CFHT Galaxy clusters SN detection and light curve
- HSC SXDS field
- The driving idea here was to
 - concentrate on relatively small fields to avoid scaling problem
 - keep a strong connection with science
- We also closely monitored the I/O in order to anticipate bottlenecks

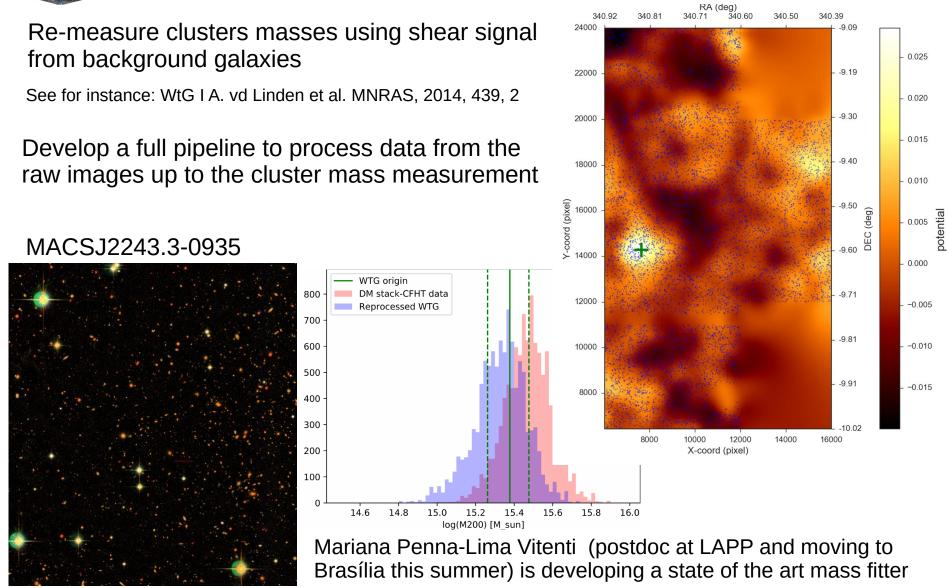




CRAPP

Galaxy clusters with CFHT data







HSC image processed through the DM stack at CC-IN2P3







DESC DC2



The Dark Energy Science Collaboration has started its 2nd Data Challenge

Full simulation starting from a extragalactic catalog from a large scale cosmological simulation + Galaxies + Stars + Strong Lensing + Supernovae... Main survey:

- Area: 300 deg²
- Survey depth: 10 years
- Using the latest optimized cadence model + dithering scheme
- Visits: (ugrizy) = (56, 80, 184, 184, 160,160) x 30 fields ~27 000 visits

Ultra Deep Drilling Field:

- 1.25 deg²
- 10 years
- 20 000 visits

Use the phosim ray-tracer to simulate realistic images including optics, atmosphere, sky background, sensor effects (tree rings, Brighter-Fatter, etc.)

• Image simulation run at NERSC

Hope to have everything done by this summer



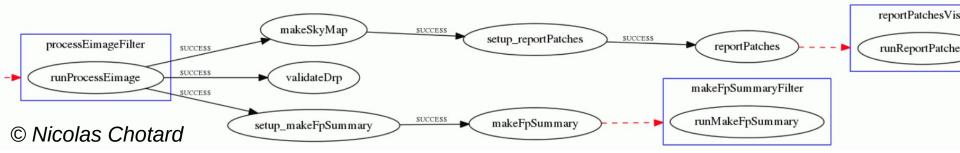




IN2P3 will process the DC2 datasets through DM stack to produce Data Release catalogs + difference imaging We consider this DESC Data Challenge as an LSST Data Challenge in preparation of our future role in the DRP

- > 50 Million CPU hours (HS06)
- ~1.5 PB of output images and catalogs

Use the SRS workflow engine developed at SLAC to automatize production



Explore:

- Data transfer through transatlantic link
- I/O and memory footprint
- Optimization of the process and infrastructure

We hope to learn a lot from this big enterprise








Coaddition:

- r : 11 visits
- i:9 visits
- g : 8 visits





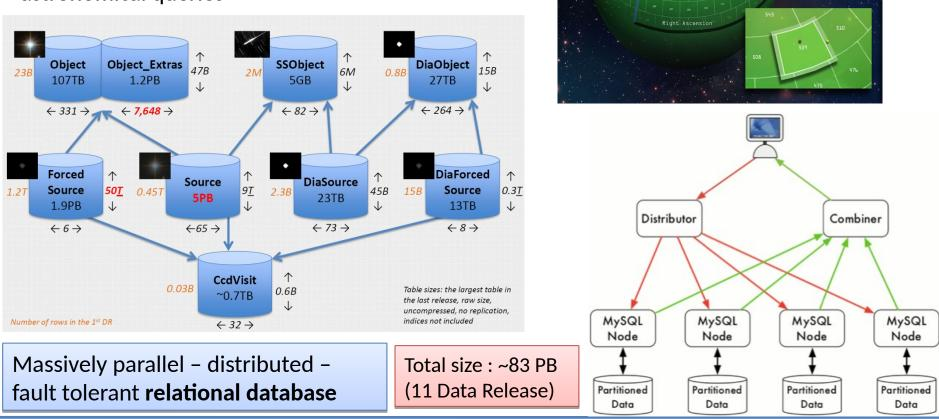


The database : a key component



The challenge is to design an SQL database system able to store trillions of objects while keeping a the access time at a reasonable value

Qserv : developed at SLAC – Design optimized for astronomical queries



Qserv@CC-IN2P3





CC-IN2P3 has a partnership with Dell Setup Qserv test bench

- 50 servers (2 test benches x 25 servers)
- 400 cores
- 0.5 PB disk storage


Heavily used bu Qserv developers for integration and performance tests

In parallel IN2P3 is developing another Qserv framework to test the Database from the *science perspective*

- Ingest galaxy cluster data and repeat analysis
- Also plan to ingest the DESC DC2 catalogs

Alternatives to Qserv are also considered by the Data Management team

 \Rightarrow Final decision soon









LSST is planning to build a Data Access Center at NCSA to serve the worldwide science community

Note :

Note: Data rights does not imply Data Access \Rightarrow LSST will charge the access to the NCSA DAC

In France we want to give a full data access to the IN2P3 scientists

We plan to deploy a Data Access Center and a Science User Interface

• Will re-use components being developed at IPAC as much as possible

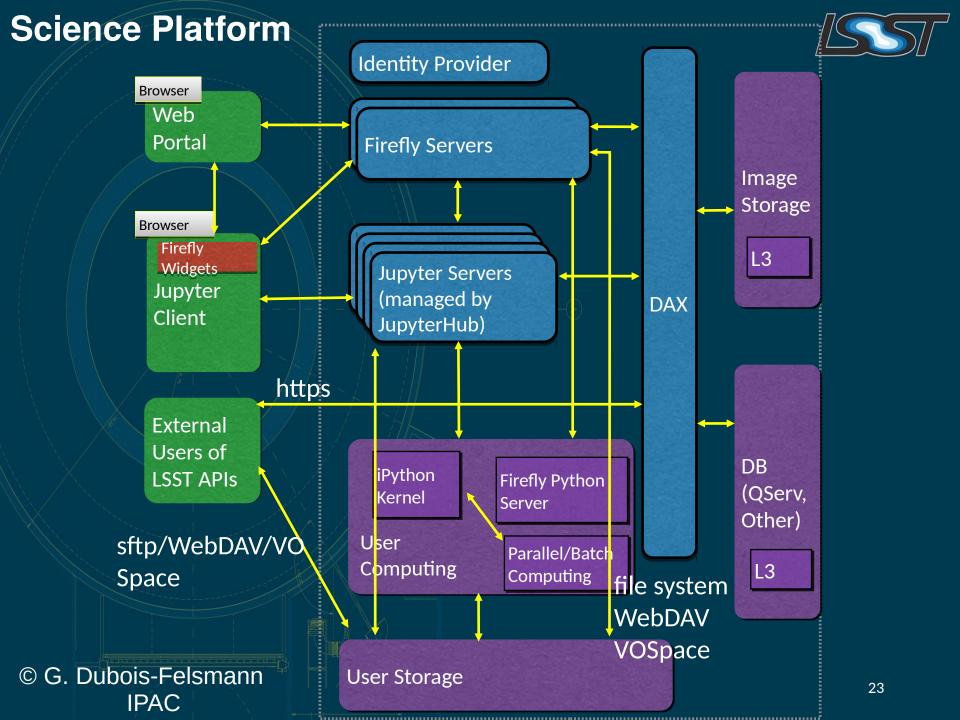
4 possible scopes for our "Science Platform" :

- 1. Limited to French community \Rightarrow Mainly DESC but also transients, stellar,...
- 2. Europe \Rightarrow within a EU project

3. Worldwide together with NCSA and maybe others ?

No decision yet – Many political and financial aspects









We are planning to investigate all the components of the Science User Platform by deploying prototypes at IN2P3

- Continue to use a "Science Driven Approach"
- Test using actual analyses on real precursor data or on DESC Simulated data

We also plan to check if the current model can be adapted toward a distributed approach

- Large scale data access and heavy computation within a Data Center (a.k.a CC-IN2P3 or NCSA or any other international DAC)
- Work on Jupyter notebooks, Firefly, final analysis... in remote laboratories

No reason to limit the model to LSST data only – Can be extended to multi-wavelength / multi-probes datasets

We are of fully open to future International collaborations

- Europe of course (large UK contribution in LSST)
- Brazil Our collaboration with Mariana Penna Lima and Sandro Vitenti is a first step

